## **HIGHER DEGREE AND DIPLOMA GRADUATES**



## SUMMARY OF HIGHER DEGREES AND DIPLOMA GRADUATES

2003/2004

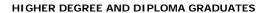
Male	Female	Total
1389	769	2158
575	323	898
1964	1092	3056
196	161	357
1591	843	2434
177	88	265
1964	1092	3056
	1389 575 1964 196 1591 177	1389 769 575 323 1964 1092 196 161 1591 843 177 88

FACULTY/SCHOOLS 2003/2004

Faculty of Arts & Social Sciences		Male	Female	Total
Coursework				
Grad.Dip.English Studies		2	7	9
Grad.Dip.Social Research		2	1	3
Grad.Dip.Social Work		6	23	29
	Sub Total:	10	31	41
M.A. (Chinese Studies)		9	11	20
M.A. (English Studies)		8	34	42
M.A. (S.E. Asian Studies)		16	16	32
M.P.M.		17	3	20
M.P.P.		11	12	23
M.Soc.Sci. (Appl. Econs.)		22	11	33
M.Soc.Sci. (Appl. Psychology)		3	3	6
M.Soc.Sci. (Appl. Sociology)		4	9	13
M.Soc.Sci. (Economics)		9	10	19
M.Soc.Sci. (International Studies)		11	20	31
M.Soc.Sci. (Social Work)		1	5	6
	Sub Total:	111	134	245
	Total for Coursework:	121	165	286
Research				
M.A.		10	6	16
M.Soc.Sci.		10	12	22
Ph.D.		11	8	19
	Total for Research:	31	26	57

Total for **Faculty of Arts & Social Sciences**: 152 191 343

School of Business		Male	Female	Total
Coursework				
Asia-Pacific Executive MBA (conducted in Chinese)		0	1	1
I.M.B.A.		23	7	30
M.B.A.		59	29	88
M.B.A. (for Senior Executives)		16	2	18
M.Sc. (Asia Pacific Human Resource Mgt.)		1	0	1
M.Sc. (Mgt. of Tech.)		7	1	8
	Sub Total:	106	40	146
	Total for Coursework:	106	40	146
Research				
M.Sc. (Mgt.)		9	10	19



Coursework

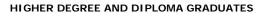
Grad.Dip.Aviation Mgt.

Grad.Dip.Maritime & Port Mgt.

Grad.Dip.Env.Eng.



Total for Research:  Total for School of Business:		4	7
Total for <b>School of Business</b> :	12	14	26
	118	54	172
School of Computing	Male	Female	Tota
Coursework			
M.Comp.  Total for Coursework:	48 48	30 30	78 78
Research	40	30	7.0
M.Sc.	67	42	109
Ph.D.	10	2	12
Total for Research:	77	44	121
Total for <b>School of Computing</b> :	125	74	199
Faculty of Dentistry	Male	Female	Tota
Coursework			
M.D.S. (Endodontics)	1	1	2
M.D.S. (Oral & Maxillofacial Surg.) M.D.S. (Orthodontics)	2	1	3
M.D.S. (Prosthodontics)	2 2	2 2	2
Sub Total:	7	6	13
Total for Coursework:	7	6	13
Research			
M.Sc. Total for Research:	2	4	
Total for Research.		4	
Total for <b>Faculty of Dentistry</b> :	9	10	19
School of Design & Environment	Male	Female	Total
Coursework M.A. (Urban Design)	5	3	8
M.Arch.	36	31	67
M.Sc. (Bldg.Sc.)	22	12	34
M.Sc. (Env.Mgt.)	5	7	12
M.Sc. (Project Mgt.)	25	11	36
M.Sc. (Real Estate)	16	14	30
Total for Coursework:	109	78	187
Research M.A. (Arch.)	3	3	4
W.A. (AICH.)	3	3	$\epsilon$
M.Sc. (Ruilding)	1	4	5
		2	$\epsilon$
M.Sc. (Estate Management)	4		
M.Sc. (Estate Management)	4 11	12	23
M.Sc. (Building) M.Sc. (Estate Management) Ph.D.  Total for Research:  Total for School of Design & Environment:		90	23





973

	Sub Total:	21	7	28
M.Sc. (Chem. Eng.)		21	9	30
M.Sc. (Civil Eng.)		49	18	67
M.Sc. (Elect. Eng.)		85	23	108
M.Sc. (Env. Eng.)		39	20	59
M.Sc. (Ind. & Sys. Eng.)		68	32	100
M.Sc. (Mat'l Sc. & Eng.)		27	15	42
M.Sc. (Mech. Eng.)		46	2	48
M.Sc. (Mechatronics)		19	3	22
M.Sc. (SHE)		25	6	31
M.Sc. (Transp. Sys. & Mgt.)		18	6	24
NUS-UIUC M.Sc. (Chem. Eng.)		9	1	10
	Sub Total:	406	135	541
	Total for Coursework:	427	142	569
Research				
M.Eng.		219	88	307
Ph.D.		70	27	97
	Total for Research:	289	115	404

Total for **Faculty of Engineering**: 716 257

Faculty of Law		Male	Female	Total
Coursework				
Grad.Dip. Law		1	1	2
Grad.Dip.Sing. Law		21	35	56
	Sub Total:	22	36	58
LL.M.		3	7	10
LL.M. (Corporate & Financial Services Law)		1	12	13
LL.M. (Intellectual Property & Technology Law)		3	5	8
LL.M. (International & Comparative Law)		1	3	4
	Sub Total:	8	27	35
	Total for Coursework:	30	63	93
Research				
LL.M.		2	3	5
Ph.D.		1	1	2
	Total for Research:	3	4	7

Total for **Faculty of Law**: 33 67 100

Faculty of Medicine	Male	Female	Total
Coursework			
Grad.Dip. Basic Ultrasonography (Obst. & Gynae.)	2	7	9
Grad.Dip. Family Med.	8	6	14
Grad.Dip. Family Practice Dermatology	23	9	32
Grad.Dip. Geriatric Med.	5	0	5
Grad.Dip. Psychotherapy	6	7	13
Sub Tota	nl: 44	29	73
M.Med. (Anaesthesia)	14	5	19
M.Med. (Diagnostic Radiology)	8	3	11
M.Med. (Emergency Medicine)	1	0	1
M.Med. (Family Medicine)	9	6	15
M.Med. (Internal Medicine)	13	5	18
M.Med. (OM)	3	1	4
M.Med. (Ophthalmology)	11	11	22
M.Med. (Orthopaedic Surgery)	6	0	6





M.Med. (Otorhinolaryngology)		2	0	2
M.Med. (Paediatrics)		2	4	6
M.Med. (PH)		2	3	5
M.Med. (Psychiatry)		3	0	3
M.Med. (Surgery)		30	5	35
M.Nursing		2	12	14
M.Sc. Bioinformatics		7	2	9
	Sub Total:	113	57	170
	Total for Coursework:	157	86	243
Research				
M.D.		4	2	6
M.Sc.		10	22	32
M.Sc. (Clinical Science)		10	6	16
Ph.D.		15	12	27
	Total for Research:	39	42	81

Total for **Faculty of Medicine**: 196 128 324

Faculty of Science		Male	Female	Total
Coursework				
Grad.Dip. Analytical Chemistry		33	24	57
Grad.Dip.Math		7	6	13
	Sub Total:	40	30	70
Joint M.Sc. in Industrial Chemistry		11	9	20
M.Pharm. (Clinical Pharmacy)		0	2	2
M.Sc. (Appl. Physics)		1	0	1
M.Sc. (Financial Engineering)		23	4	27
M.Sc. (Mathematics)		0	4	4
M.Sc. (Physics)		4	1	5
M.Sc. (Statistics)		3	14	17
	Sub Total:	42	34	76
	Total for Coursework:	82	64	146
Research				
M.Sc.		48	31	79
M.Sc. (Pharm.)		1	1	2
Ph.D.		48	24	72
	Total for Research:	97	56	153

Total for **Faculty of Science**: 179 120 299

## INSTITUTES/CENTRES 2003/2004

Design Technology Institute		Male	Female	Total
Coursework				
MTD (Embedded Systems)		9	0	9
MTD (Mechatronics)		4	1	5
MTD (Rapid Product Development)		18	3	21
	Total for Coursework:	31	4	35

Total for **Design Technology Institute**: 31 4 35

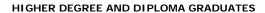
	Institute of Bioengineering and Nanotechnology	Male	Female	Total
--	--	------	--------	-------

Research





Total for Institute of Bioengineering and Nanotechnology:	Ph.D.	0	1	1
Institute of Materials Research & Engineering	Total for Research:	0	1	1
M. Eng.	Total for Institute of Bioengineering and Nanotechnology:	0	1	1
M. Eng.	Institute of Materials Research & Engineering	Male	Female	Total
M.Sc.   1 0 0 1 1     Ph.D.   2 0 0 2     Total for Research:   4 0 0 4     Total for Institute of Materials Research & Engineering:   4 0 0   4     Institute of Molecular & Cell Biology   Male   Female   Total Research     Ph.D.   5 3 8     Total for Institute of Molecular & Cell Biology:   5 3 8     Total for Institute of Molecular & Cell Biology:   5 3 8     Total for Institute of Molecular & Cell Biology:   5 3 8     Total for Institute of Molecular & Cell Biology:   5 3 8     Total for Institute of Molecular & Cell Biology:   5 3 8     Total for Institute of Molecular & Cell Biology:   5 3 8     Total for Institute of Molecular & Cell Biology:   5 3 8     Total for Institute of Molecular & Cell Biology:   5 3 8     Total for Institute of Molecular & Cell Biology:   5 3 8     Total Male   Total   2 8 12 4     M.Tech. (Knowledge Eng.)   34 26 6   60     M.Tech. (Knowledge Eng.)   4 28 12 4     M.Tech. (Software Eng.)   5 3 1   62   193     Total for Institute of Systems Science:   131 62   193     Total for Institute of Systems Science:   131 62   193     Total for Institute of Systems Science:   131 62   193     Laboratories for Information Technology   Male   Female   Total     Research   1 0 1 1   1   2     Total for National University Medical Institutes:   1 1 1 2     Total for National University Medical Institutes:   1 1 1 2     Regional Language Centre   Male   Female   Total     Research   Total   Total     Research   Total				
Ph.D.	9			1
Total for Institute of Materials Research & Engineering:				
Total for Institute of Materials Research & Engineering:				
Ph.D.   Total for Research   Ph.D.   Total for Research:   5   3   8   8   8   8   8   8   8   8   8	Total for Institute of Materials Research & Engineering:	4	0	4
Ph.D.         5         3         8           Total for Research:         5         3         8           Total for Institute of Molecular & Cell Biology:         5         3         8           Institute of Systems Science         Male         Female         Total           Coursework         Sub Total:         34         26         60           M. Tech. (Knowledge Eng.)         28         12         40           M. Tech. (Software Eng.)         Sub Total:         97         36         133           M. Tech. (Software Eng.)         Sub Total:         97         36         133           Total for Institute of Systems Science:         131         62         193           Total for Institute of Systems Science:         131         62         193           Assarch         1         0         1           Total for Laboratories for Information Technology:         1         0         1           National University Medical Institutes:         1         1         1         2           Total for Research:         1         1         1         2           Total for National University	Institute of Molecular & Cell Biology	Male	Female	Total
Total for Institute of Molecular & Cell Biology: 5 3 8   8		_		_
Total for Institute of Molecular & Cell Biology: 5 3 8				
Coursework           Grad.Dip.Systems Analysis         34         26         60           M. Tech. (Knowledge Eng.)         28         12         40           M. Tech. (Software Eng.)         69         24         93           Sub Total:         97         36         133           Total for Institute of Systems Science:         131         62         193           Laboratories for Information Technology         Male         Female         Total           Research         1         0         1           M.Sc.         1         0         1           Total for Laboratories for Information Technology:         1         0         1           National University Medical Institutes         Male         Female         Total           Research         1         1         2           Ph.D.         1         1         2           Total for National University Medical Institutes:         1         1         2           Total for National University Medical Institutes:         1         1         2           Regional Language Centre         Male         Female         Total           M.A. (Appl. Ling.)         1         2         3	Total for Institute of Molecular & Cell Biology:	5	3	
Grad.Dip.Systems Analysis         34         26         60           M.Tech. (Knowledge Eng.)         28         12         40           M.Tech. (Software Eng.)         69         24         93           Sub Total:         97         36         133           Total for Institute of Systems Science:         131         62         193           Total for Institute of Systems Science:         131         62         193           Laboratories for Information Technology         Male         Female         Total           Research         1         0         1           M.Sc.         1         0         1           Total for Laboratories for Information Technology:         1         0         1           National University Medical Institutes         Male         Female         Total           Research         1         1         1         2           Ph.D.         1         1         1         2           Total for Research:         1         1         1         2           Total for National University Medical Institutes:         1         1         2           Total for National University Medical Institutes:         1	Institute of Systems Science	Male	Female	Total
National University Medical Institutes   Sub Total: 34   26   60				_
M.Tech. (Knowledge Eng.)         28         12         40           M.Tech. (Software Eng.)         69         24         93           Sub Total:         97         36         133           Total for Coursework:         131         62         193           Laboratories for Information Technology         Male         Female         Total           Research         1         0         1           M.Sc.         1         0         1           Total for Research:         1         0         1           National University Medical Institutes         Male         Female         Total           Research           Ph.D.         1         1         2           Total for Research:         1         1         2           Total for National University Medical Institutes:         1         1         2           Regional Language Centre         Male         Female         Total           Regional Language Centre         Male         Female         Total           Alexance of the colspan="4">Alexance of the colspan="4">Total           Alexance of the colspan="4">Total <t< td=""><td></td><td></td><td></td><td></td></t<>				
M.Tech. (Software Eng.)         69         24         93           Sub Total:         97         36         133           Total for Coursework:         131         62         193           Total for Institute of Systems Science:         131         62         193           Laboratories for Information Technology         Male         Female         Total           Research         1         0         1           M.Sc.         1         0         1           Total for Laboratories for Information Technology:         1         0         1           National University Medical Institutes         Male         Female         Total           Research         1         1         1         2           Total for Research:         1         1         2           Total for National University Medical Institutes:         1         1         2           Regional Language Centre         Male         Female         Total           Coursework         Male         Female         Total           M.A. (Appl. Ling.)         1         2         3				
Sub Total: 97 36 133   Total for Coursework: 131 62 193				
Total for Institute of Systems Science: 131 62 193	Sub Total:	97	36	133
Laboratories for Information Technology         Male         Female         Total           Research         1         0         1           M.Sc.         1         0         1           Total for Laboratories for Information Technology:         1         0         1           National University Medical Institutes         Male         Female         Total           Research         Ph.D.         1         1         1         2           Total for National University Medical Institutes:         1         1         1         2           Regional Language Centre         Male         Female         Total           Coursework         M.A. (Appl. Ling.)         1         2         3	Total for Coursework:	131	62	193
Research           M.Sc.         1         0         1           Total for Research:         1         0         1           National University Medical Institutes         Male         Female         Total           Research         Ph.D.         1         1         2           Total for Research:         1         1         2           Total for National University Medical Institutes:         1         1         2           Regional Language Centre         Male         Female         Total           Coursework         M.A. (Appl. Ling.)         1         2         3	Total for Institute of Systems Science:	131	62	193
M.Sc.         1         0         1           Total for Research:         1         0         1           National University Medical Institutes         Male         Female         Total           Research         Ph.D.         1         1         2           Total for Research:         1         1         2           Total for National University Medical Institutes:         1         1         2           Regional Language Centre         Male         Female         Total           Coursework         M.A. (Appl. Ling.)         1         2         3	Laboratories for Information Technology	Male	Female	Total
National University Medical Institutes         Male         Female         Total           Ph.D.         1         1         1         2           Total for National University Medical Institutes:         1         1         1         2           Total for National University Medical Institutes:         1         1         1         2           Regional Language Centre         Male         Female         Total           Coursework         M.A. (Appl. Ling.)         1         2         3		4	0	1
National University Medical Institutes         Male         Female         Total           Ph.D.         1         1         2           Total for Research: 1         1         1         2           Total for National University Medical Institutes: 1         1         1         2           Regional Language Centre         Male         Female         Total           Coursework         M.A. (Appl. Ling.)         1         2         3				
Research           Ph.D.         1         1         2           Total for National University Medical Institutes:         1         1         1         2           Regional Language Centre         Male         Female         Total           Coursework         M.A. (Appl. Ling.)         1         2         3	Total for Laboratories for Information Technology:	1	0	1
Ph.D.         1         1         2           Total for Research:         1         1         2           Total for National University Medical Institutes:         1         1         1         2           Regional Language Centre         Male         Female         Total           Coursework         Total         1         2         3		Male	Female	Total
Total for Research:         1         1         2           Regional Language Centre         Male         Female         Total           Coursework         M.A. (Appl. Ling.)         1         2         3		1	1	2
Regional Language Centre         Male         Female         Total           Coursework         M.A. (Appl. Ling.)         1         2         3				2
Coursework         1         2         3           M.A. (Appl. Ling.)         1         2         3	Total for National University Medical Institutes:	1	1	
M.A. (Appl. Ling.) 1 2 3		Male	Female	Total
		4	2	2
	M.A. (Appl. Ling.)  Total for Coursework:	1 1	2	3





Total for Regional Language Centre:	1	2	3
-------------------------------------	---	---	---

Singapore-MIT Alliance		Male	Female	Total
Coursework				
S.M. (AMM&NS)		16	2	18
S.M. (CS)		19	8	27
S.M. (HPCES)		26	3	29
S.M. (MEBCS)		8	7	15
	Total for Coursework:	69	20	89
Research				
Ph.D.		3	1	4
	Total for Research:	3	1	4
	Total for <b>Singapore-MIT Alliance</b> :	72	21	93
Temasek Defence Systems Institute		Male	Female	<u>Tota</u> l

Coursework				
Grad.Dip. (DTSC)		25	2	27
M.Sc. (D.T.S.)		26	1	27
	Total for Coursework:	51	3	54

Total for **Temasek Defence Systems Institute**: 51 3 54

The Logistics Institute-Asia Pacific		Male	Female	Total
Coursework				
M.Sc. (Logistics & Supply Chain Mgt.)		19	4	23
	Total for Coursework:	19	4	23

Total for **The Logistics Institute-Asia Pacific**: 19 4 23